

HOLIDAYS · BIRTHDAYS · EVERY DAY

The kitchen has evolved from the work place to the living space and arguably the most important room in the home. With PCS, the dream kitchen becomes a reality with unprecedented value and styling, all crafted in new frameless technology. Traditional, transitional and contemporary styling all offered in a wide selection of fashionable finishes. Practical features constructed with materials that will make the dream live on for years to come.





Newport in Alabaster Glaze

[[

ALC: N

33

TE

LIVE.

San and a state of the state of

12





Shaker

Both classic and contemporary, the Shaker door style brings an uncluttered sense of style to any room.








MAPLE Alabaster

Cordovan

Brandy



the state of the states.

The section

IN THE

Contraction of the local division of the

20

Auburn on Oak







Lincoln

Warm and inviting, the Lincoln door style offers an adaptable look that works well with any décor. The informal details of this recessed panel door style create a welcoming atmosphere that is sure to stand the test of time.









Lincoln in Natural Maple

8





Fenton

On the edge of transitional styling, the Fenton door style features a fresh look, with a classically beautiful, traditional raised center panel.





Harvest


Nutmeg

Chestnut

Brandy

Cordovan

STAIN





Harvest BG



Brandy BG

PAINI	Fresh White
	Alabaster



Java







Malibu

Artistically framed, with distinguishing lines, the Malibu door style presents a relaxed and charming look, featuring a recessed center panel.











Newport

Sophisticated and striking, the rich detailed lines of the Newport door style create an upscale furniture-inspired appearance, handsomely traditional, and sure to impress.















Java







Chestnut BG



Brandy BG

Fresh White Alabaster







Marquis

Uncompromising and beautiful, the Marquis door style is artfully crafted with nine separate pieces of architecturally detailed millwork—perfectly suited for capturing our distinct finishes.





STAIN







STAIN W GLAZE



Brandy BG

Fresh White Alabaster







Craftsman

Elegantly simple, the Craftsman door style, featuring a wide door frame, is a fitting design solution to nearly any style of home.





Fresh White

Harvest

Alabaster







Brandy



Cordovan









Metro

This simple slab door, in real maple woodgrain, sets the perfect backdrop for creating any style, in any home.





Harvest



Nutmeg

STAIN

MAPLE

Chestnut



Cordovan











Lenox

Sleek and urban, the Lenox door style features an unmistakably modern slab door with exotic wood grains and simple, clean lines, perfect for contemporary living.







Tsuki2





Lenox





Hamilton

Naturally beautiful, the Hamilton door style features a solid raised panel door and drawer front with finely crafted details, perfect for traditional styling.







A MARTIN AND PORT





Mission 5

Clean and tasteful, the simple lines of the Mission door style complement both transitional and contemporary décor with a striking, Shaker-style, recessed center panel.









Nantucket

Casual and cozy, the Nantucket door presents a relaxed and comfortable style with vintage cottage appeal that is a welcome look for all lifestyles.









Millennium

Uncomplicated, with uninterrupted lines, the Millennium door style meets in the middle of form, function, and value.

THERMOFOIL FINISH

Wheat

Sable





Madison

The Madison door style in white Thermofoil holds to traditional roots with a light and airy appeal.

THERMOFOIL FINISH

White





Tripoli

The Tripoli aluminum door style adds a contemporary accent to your kitchen design. This impressive door features frosted glass and is a perfect complement to most door styles.



The Tripoli door can be used with conventional hinges, but is also well suited for use with verticle lift hinges.

Thermofoil STANDARD FINISHES



INTERNATIONAL FINISHES



Storage

PCS offers the functional storage features that hide, display and organize.



See













Details

PCS offers fashionable trim accessories that can complement nearly any style or architectural detail.









TRADITIONAL FRAMED CABINET

Frameless, full access design allows a larger opening and more clearance for storage than traditional framed cabinets.

More Access



DESIGNER SERIES CABINET

45

More Storage



MORE STORAGE WIDTH

30%-60%

MORE DRAWER STORAGE THAN TRADITIONAL FRAMED CABINETS

Construction

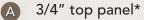
All cabinets are designed using a frameless, full access design allowing a larger opening and more clearance for storage than traditional framed cabinets. Cabinets are constructed with commercial grade furniture board using the latest fastening technology in the cabinet industry today.

G

C




C



- B 3/4" bottom panel*
- Vinyl laminate interiors with White or Natural Maple
- 5/8" side panels (Finished ends must be specified)*
- 3/4" full-depth*, adjustable shelves
- 5/8" bottom panel
- **G** 5/8" drawer bottoms & backs on the standard drawer (upgraded drawer available)

* Note: Any cabinet with a matching interior will be constructed from 5/8" material. (tops, bottoms, back, shelves and sides)

STEEL SIDES

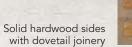



FURNITURE BOARD BOTTOM



SOLID HARDWOOD SIDES

PLYWOOD BOTTOM





FURNITURE BOARD BOTTOM





STANDARD DRAWER

Standard drawer comes with steel sides and 5/8" furniture board bottom.

DOVETAIL DRAWER UPGRADE

Upgraded drawer comes with full extension, soft close feature.

FUSION DRAWER UPGRADE

Upgraded drawer comes with full extension, soft close feature.







Features

MAPLE & DAK DOOR STYLES

All Maple & Oak come standard with natural maple laminate on unexposed ends.

Laminate option

Real Wood Veneer Option (Oak is not available in real wood veneer).

THERMOFOIL DOOR STYLES

All Maple and Oak door styles come standard with maple interior. (except bright white which comes with a white interior).

> Edge Banding matches door fronts.

49

All Thermofoil cabinets come standard with white laminate on unexposed ends.

Matching Laminate Ends for exposed ends. (Exposed ends must be specified) Edge Banding matches door fronts.

GLASS STYLES







Options

Clear

Ribbed

Cross Reeded

Frosted

SOFT CLOSE & UPGRADES



Most cabinets can be upgraded to a soft-close integrated door hinge.

> Most base cabinets can be upgraded to a solid wood, dovetail drawer box with concealed, undermount, soft-close guides to prevent drawers from slamming closed.

> > The Fusion drawer upgrade with stainless steel sides, also features soft-close guides.



Optional decorative end panels add that finishing touch.

DECORATIVE END PANELS Available for most cabinet sizes.

Share Fight







